# **Low Pressure Second Stage Regulators - Standard Settings** LV4403B Series

## **Application**

Designed to reduce first stage pressure of 5 to 20 PSIG down to burner pressure, normally 11" w.c. Ideal for medium commercial installations, multiple cylinder installations and normal domestic loads.

#### **Features**

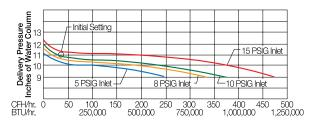
- Large vent helps prevent blockage and has 3/4" F.NPT for vent
- With 15 PSIG inlet pressure, regulator is designed to not pass more than 2 PSIG with the seat disc removed.
- Incorporates integral relief valves.
- Replaceable valve orifice and valve seat disc.
- Straight line valve closure reduces wear on seat disc.
- Unique bonnet vent profile minimizes vent freeze over when properly installed.
- Large molded diaphragm is extra sensitive to pressure changes.
- Built in pressure tap has plugged 1/8 F.NPT outlet. Plug can be removed with a 3/16" hex allen wrench.
- Select brown finish.

## **Backmount Design**

Mounts directly to house line piping. Eliminates need for union joints, elbows, and mounting brackets. Quick and easy to install.

## **Materials**

	Die Cast Zinc
Bonnet	Die Cast Zinc
Nozzle Orifice	Brass
Spring	Steel
Valve Seat Disc	Resilient Rubber
Diaphragm	Integrated Fabric and Synthetic Rubber

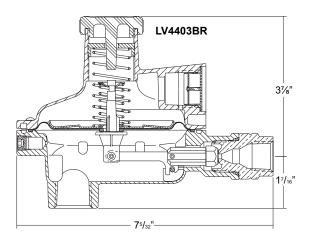


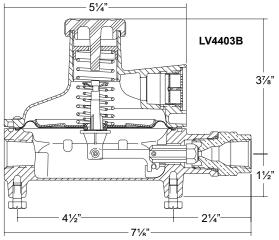






LV4403B Series





**Ordering Information** 

	Inlet	Outlet	Orifice	Factory Delivery Pressure		Adjustment	Bonnet Vent	Vapor Capacity
Part Number	Connection	Connection	Size	psig	barg	Range	Position	BTU/hr. Propane**
LV4403B4	½" F. NPT	1/2"	#28 Drill	11" w.c. (27.37 MBars)at 10 psig Inlet	11" w.c. (27.37 MBars)at 0.69 barg Inlet	9" to 13" w.c. (22.4 to 32.35 MBars)	Over Inlet	935,000
LV4403B46		%" F. NPT #28 Dril						
LV4403B46R*								
LV4403B66	³⁄₄" F. NPT							
LV4403B66R*								

<sup>\*</sup> Backmount design

<sup>\*\*</sup> Maximum flow based on 10 PSIG inlet and 9" w.c. delivery pressure.

